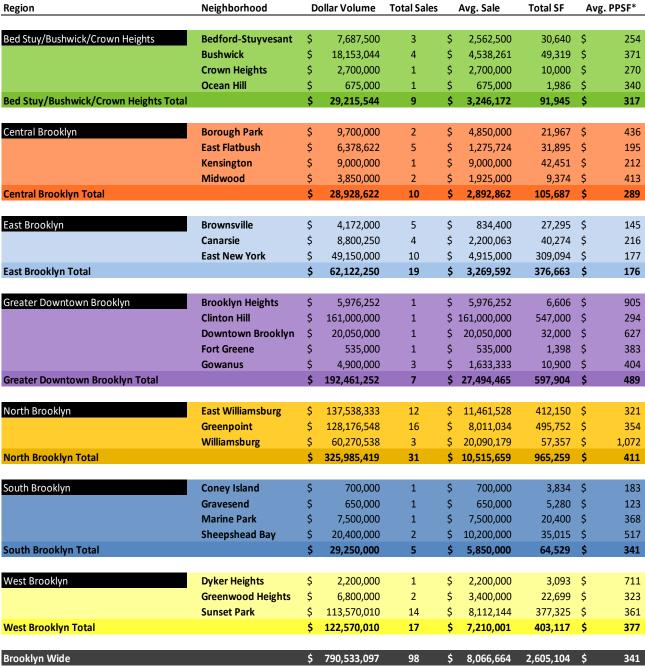
Industrial/Office



Commercially-Zoned Industrial/Office Building Sales

The below study shows Brooklyn commercial industrial/office building sales for 2016, broken down into region and neighborhood. Considered data points include: total dollar volume, total number of sales, average sale price, total square footage sold and average price per SF. The below data represents only commercially-zoned industrial buildings and does not account for industrial-zoned land or multiple buildings plus land sales.



^{*} Price per Square Foot

In this industrial/office category, we have verified 98 transactions totaling for approximately 2.6M SF for a total consideration of over \$790.5M. The average industrial transaction borough-wide was approximately \$8M, and the average price per SF was \$341.

The North Brooklyn region had the highest number of industrial/office building sales at 31 transactions. This region also had the highest total dollar volume at approximately \$326M.

Sales of residentially zoned industrial and office buildings were not included in this report as well as building plus land sales.

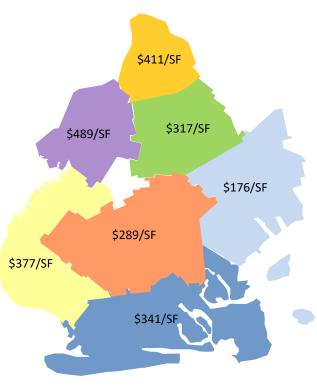
31

Price Per Industrial/Office SF

In 2016, the average price per SF of commercially-zoned industrial/office building sales in Brooklyn was \$341, up from \$298 in 2015. The Greater Downtown Brooklyn region achieved the highest price per SF average at \$489, up from \$438 in 2015.




The industrial/office sale with the highest price per SF was 342 Wythe Avenue in Williamsburg, which sold for approximately \$1,358 per SF.



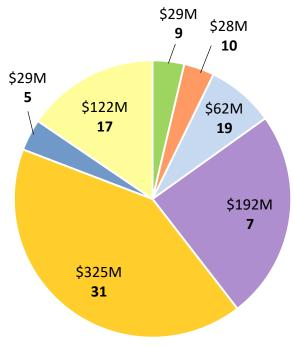
Price Per SF

Transaction and Dollar Volume

In 2016, there were a total of 98 commercially-zoned industrial/office sales in Brooklyn with a total dollar volume of over \$790.5M. The North Brooklyn region had the most sales with 31 industrial/office building transactions.



The highest priced industrial/office sale was 39-43 Hall Street in Clinton Hill, which sold for approximately \$161M in March. The property contains approximately 547K SF.



Approx. Total \$ Volume in Millions

Total Transactions